

Marathon Mattress™ Series

Labor & Delivery

Affinity Series Beds
Designed for patient comfort and clinical efficacy



Your patients will appreciate the exceptional comfort and support of this mattress. You will welcome the durability and performance.

Ultrasonic Sealed Seams in high fluid areas.

Vvnmed™ Health Care Vinvl Cover

- Durable, soft-supple feel offers exceptional comfort
- Anti-bacterial, anti-fungal, water resistant, stain resistant
- · Non-allergenic, non-irritating
- Phthalate free, latex free and odor resistant.

Secondary Fluid Barrier

- Assembled between foam and cover provides a unique two-way protection
 - ~ Protects foam if outer cover is compromised

Medical Grade Attachment Straps

• Stainless Steel Snaps on foot section to attach pad to bed when required.

VINYL

Vynmed Waterproof Cover



Patient Weight Limit



Cool Gel Memory Foam (Head Section)



Attachement Straps



Flame Retardant



Secondary Fluid Barrier



CertiPUR-US Foam



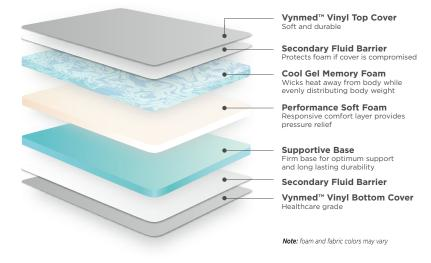
12 Month Warranty



Made in the USA

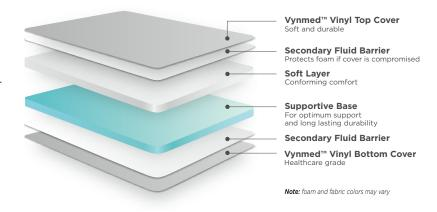
L&D HEAD SECTION

- 5" thick Certi-PUR-US foam provides comfortable support for individual's up to 300lbs.
- Cool Gel infused memory foam layer to evenly distribute body weight and cooler sleep experience
- Performance soft foam internal layer
- Supportive foam base layer



L&D FOOT SECTION

- 3.5" thick Certi-PUR-US foam, multi-layered
- · Soft conforming layer
- Supportive foam base layer



Labor & Delivery

Mattress Technology

Waterproof Cover

- Vynmed[™] healthcare polyurethane coated vinyl
- Durable, tear resistant double-sided coating
- Fluid proof, anti-bacterial, anti-fungal, stain resistant, antistatic
- Non-allergenic, non-irritating, Self-deodorizing, Latex Free
- Soft-supple feel offers exceptional comfort
- · Permanent fluid barrier
- Flame retardant, Meets California Technical Bulletin 117 and 121

Mattress Core

Head Section: 3 Foam Layers:

- 1" Cool-Gel Infused Memory Foam Layer
- 2" Performance Soft Foam Internal Layer
- 2" Supportive Foam Base Layer

Foot Section: 2 Foam Layers:

- 1.5" Soft Conforming Foam Layer
- 2" Supportive Foam Base Layer

Secondary Fluid Barrier:

- · Assembled between foam and cover
- Unique two-way protection:

Protects foam if outer cover is compromised Protects cover by preventing foam embrittling the fabric, which extends the cover life

Additional Sizes Available

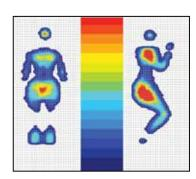
· Visit our website or call for different models available

12 month Standard Warranty

• Standard warranty covers material and workmanship.

Pressure and distribution imaging report prepared by RDSI for North America Mattress Corp.

Computerized mapping confirms outstanding redistribution of pressure across the mattress surface. Please contact NAMC for detailed Report.



Female, 5'3", 120lb

SPECIFICATIONS

Thickness: 5"

Weight Capacity: 300lb

SIZE MODEL NO.	
Hill-Rom Affinity & Affinity II Head Straight Air	3611
Hill-Rom Affinity & Affinity II Foot Straight No/Fold	3612
Hill-Rom Affinity & Affinity II Foot V-Cut No/Fold	3616
Hill-Rom Affinity & Affinity II Head V-Cut	3617
Hill-Rom Affinity & Affinity II Head Straight	3613
Hill-Rom Affinity & Affinity II Head V-Cut/Air	3615
Hill-Rom/Borning Genesis FootStraight 32" Square	3512
Hill-Rom Affinity & Affinity II Foot Straight with/Fold	3612-F
Hill-Rom Affinity & Affinity II Foot V-Cut with/Fold	3616-F

North America Mattress Corp. reserves the right to change specification without notice.



North America Mattress Corp.

P.O. Box 2109 | Clackamas, OR 97015

Toll Free: +1 800 448 6163

Local: 503 655 6163

E-mail: sales@namattress.com

